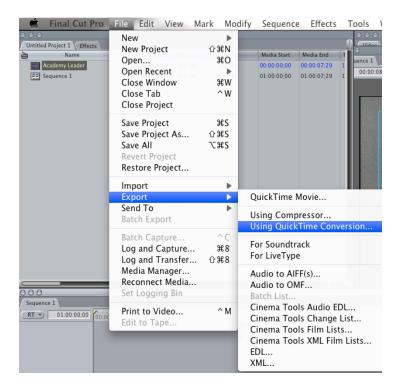
## resoundPOST

275 Vanderbilt Avenue · Brooklyn, NY 11205 · 718.288.4837

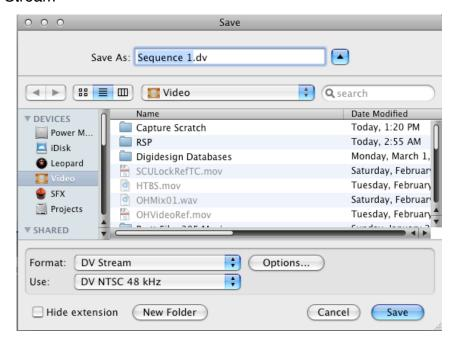
## **QT movie export from Final Cut Pro**

## Quicktime Movie (large file - approx 228 MB per minute):

Export Menu > select: Using Quicktime Conversion



Format: DV Stream



## resoundPOST

275 Vanderbilt Avenue · Brooklyn, NY 11205 · 718.288.4837

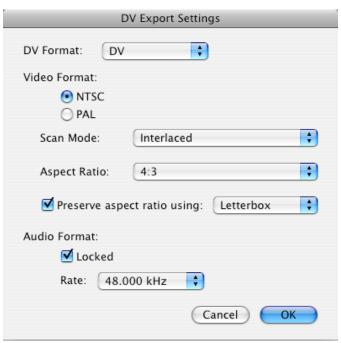
Options...

Video Format: NTSC (or PAL if you must) Scan Mode: Interlaced Aspect Ratio: 4:3

✓ Preserve aspect ratio using Letterbox

Audio Format:

✓ Locked Rate: 48.000 kHz



Please include the following:

visual time code (a time code window burned into the quicktime movie) that matches your timeline's timecode.

a 2 pop (1 frame long audio tone 1khz at -20dbfs) at 00:59:58:00 two seconds before the first frame of action with a correspoding video frame (usually the number 2 for 1 frame)

for multi reel projects each reel should begin at the respective hour i.e. Reel 1 at 01:00:00:00 Reel 2 at 02:00:00;00, etc...

If you have additional questions please call.